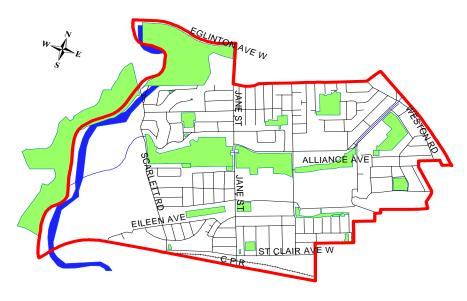
111. Rockcliffe-Smythe

(Note: These are inititial neighbourhood estimates and are subject to change.)



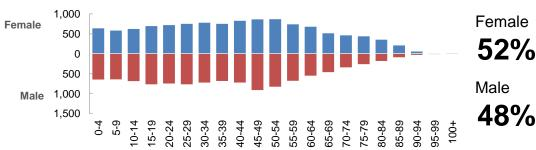


TSNS 2020 Snapshot							
NEI Score 3	3.9		New NIA				
Unemployment	11.5		Community Space	11.3			
Low Income	23.1		Walk Score 🔵	61.0			
Social Assistance	15.4		Healthier Food 🔵	2.2			
HS Graduation	1		Green Space	88.7			
Marginalization	3.0		Mortality O	264.6			
Post Secondary	48.3		Mental Health	72.9			
Voting O	43.0		Hospitalizations	305.8			
			Diabetes 🔵	10.7			

Population

Total Population

22,267



	10-	15- 20- 25- 30- 40- 45- 50-	55- 60- 65- 70- 75- 80- 85-	10
Children	Youth	Working Age	Pre-Retirement	Seniors
0-14 years	15-24 years	25-54 years	55-64 years	65+ years
3,815 (17%)	2,925 (13%)	9,465 (43%)	2,640 (12%)	3,410 (15%)
City Rate: 15%	City Rate: 13%	City Rate: 46%	City Rate: 12%	City Rate: 14%

Wellbeing Toronto: www.toronto.ca/wellbeing Demographics: www.toronto.ca/demographics Prepared by Social Policy, Analysis & Research Social Development, Finance & Administration

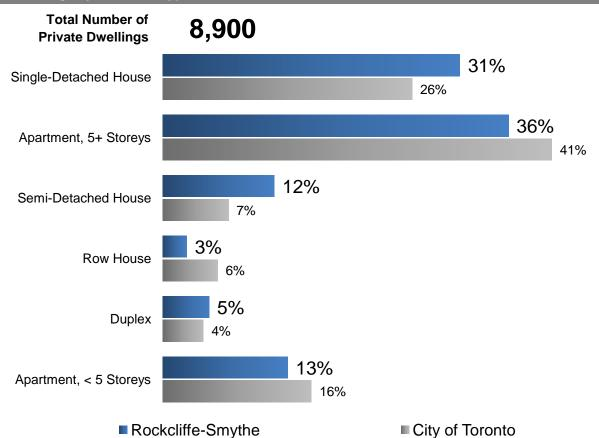


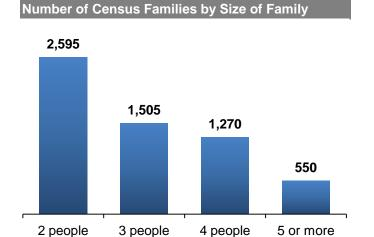
2011 Neighbourhood Demographic Estimates

111. Rockcliffe-Smythe

(Note: These are inititial neighbourhood estimates and are subject to change.)







Number of People by Living Arrangements					
Living with family	17,755	80% of population			
Living with other relatives	735	3% of population			
Living with non- relatives only	865	4% of population			
Living alone	2,910	13% of population			
Seniors 65+ living alone	1,255	37% of seniors 65+			

Wellbeing Toronto: www.toronto.ca/wellbeing Demographics: www.toronto.ca/demographics Prepared by Social Policy, Analysis & Research Social Development, Finance & Administration

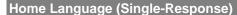


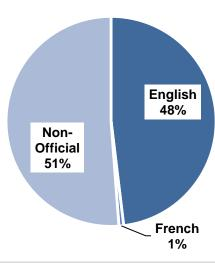
people

111. Rockcliffe-Smythe

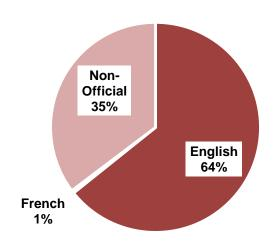
(Note: These are inititial neighbourhood estimates and are subject to change.)

Mother Tongue (Single-Response)



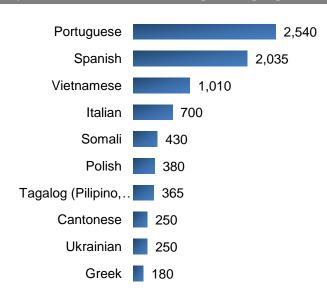


City rate for non-official mother tongue: 46%

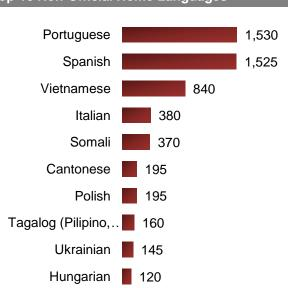


City rate for non-official home language: 30%

Top-10 Non-Official Mother Tongue Languages



Top-10 Non-Official Home Languages



Note: "n.i.e." = not included elsewhere; "n.o.s." = not otherwise specificed

Knowledge of Official Languages

English Only **89%** French Only **0%**City Rate: 86% City Rate: 0%

English and French
City Rate: 9%

Neither Official Language

City Rate: 5%

6%

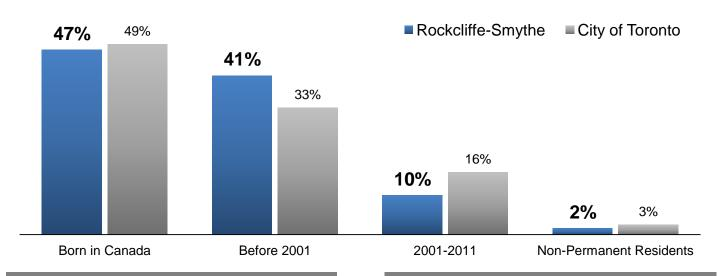
Wellbeing Toronto: www.toronto.ca/wellbeing Demographics: www.toronto.ca/demographics Prepared by Social Policy, Analysis & Research Social Development, Finance & Administration



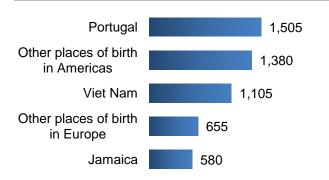
111. Rockcliffe-Smythe

(Note: These are inititial neighbourhood estimates and are subject to change.)

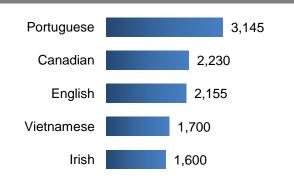
Period of Immigration



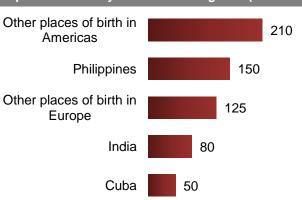
Top-5 Birth Country for All Immigrants



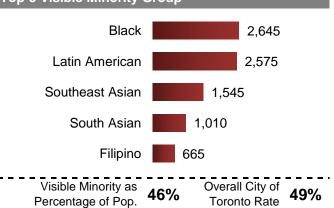
Top-5 Ethnic Origins



Top-5 Birth Country for Recent Immigrants (2006-2011)



Top-5 Visible Minority Group



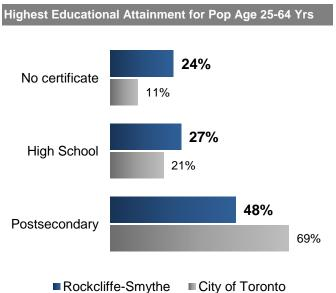
Wellbeing Toronto: www.toronto.ca/wellbeing Demographics: www.toronto.ca/demographics Prepared by Social Policy, Analysis & Research Social Development, Finance & Administration



Neighbourhood Demographic Estimates

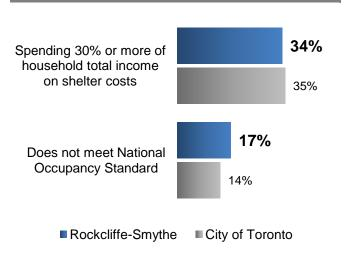
111. Rockcliffe-Smythe

(Note: These are inititial neighbourhood estimates and are subject to change.)



Labour Force Status				
Total Population 15+ Years	18,445			
In Labour Force	11,250			
Participation Rate	61%	64% City Rate		
Employment Rate	54%	58% City Rate		
Unemployment Rate	11%	9% City Rate		

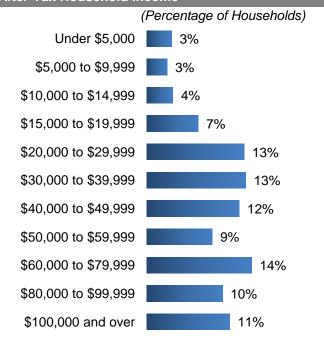
Housing Affordability and Suitability





Neighbourhood data are preliminary estimates and are subject to change. This profile does not compare 2011 NHS results with those from earlier Census releases. This is because NHS data was collected differently than data from the 2006 and are not directly comparable.

After-Tax Household Income



Percent of Population in Low-Income (LIM-AT)

22%

City Rate: 19%

Wellbeing Toronto: www.toronto.ca/wellbeing Demographics: www.toronto.ca/demographics Prepared by Social Policy, Analysis & Research Social Development, Finance & Administration

